PD Specialist Step-By-Step Guide

You've completed your 120 hours of coursework and your CDA Professional Portfolio–what now?

Before you submit your Initial Application, you will need to engage in a PD Specialist. The PD Specialist's role is to conduct the CDA Verification Visit and review your completed portfolio. This tutorial will teach you how to access the PD Specialist director and how to engage them.

Finding a PD Specialist:

1. Log in to your <u>YourCouncil account</u>.



2. On the left side of the page, you will see a vertical menu. Find the "Find a PDS" button and click on it.

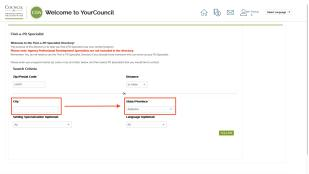
COUNCIL COA Web	come to YourCouncil					ŵ	6 🖂	1 2 .	Select Language Y
Profile Find a PDS	Welcome To You	ır Per	sona	l Das	hboard				
Reset Password	_								
My Bio/Photo	Certification/Endorsement Type 1: PDS	Speciality	State Endorsed		Endorsed Since	Expiration 21/34/2024	Certificate no AD00175648		
PDS Maintain Schedule	100	Agency	Endersed	00/12/202	2	10/10/2024	A0001/jegs		
PDS Visit Requests				Message	s to View				
CDA HIBM Application				5 ¥					
Order Duplicate CDA	CDA Initial			Texter at					
	CDA Renewal			Duto Seet	Subject	Message	Attachments		
YourCouncil Training Center	PDS Specialist			11/14/2023	Your PD Specialist Agreement will expire	Q			
CDA Name Change				11/14/2023	In 60 days PDS Renewal Trainin Update	Q			
CDA Name Change	👻 What's New			11/07/2023					
PDS Name Change	IMPORTANT NOTICE: Due to a temporary, internal administrative charu		TICIA I	11/01/2023	POS Manual 2023 Spanish Now Availab	0			
Invoice History	the Council may soon experience delays of up to weeks in issuing credential decisions. Please know that every effort is being taken to expedite the	A (1)	mporal, e periment shilo de	10/11/2023	Exciting Update: PDS Manual 2023 Now Available!	Q			
Pay Open Invoices (NEW)	credentialing decision, and in most cases, a decisi will not take this long.	ios cu 90	enta que elerar la c		Production				
Pay Open Invoices			eycela de empo.						
My Saved Accounts									

- 3. In order to find a PD Specialist near you, you will need to search using *either* your zip code or city and state.
 - a. If searching by **zip code**, set the distance to at least 5 miles.

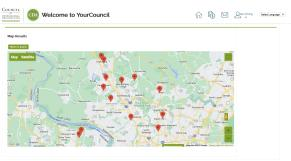
Find-a-PD Specialist			
Welcome to the Find-a-PD Specialist Directory!			
The purpose of this directory is to help you find a PD Specialist near your o Please note: Agency Professional Development Specialists are o			
Remember: You do not need to use the Find-o-PD Specialist Directory if y			
Please enter your program/center zip code or city and state, below, and th	en select PD Specialists that you would like to contact.		
Search Criteria			
Zip/Postal Code	Distance		
1000	> 22 mies *		
	01		
City '	State/Province '		
	Alabama v		
Setting Specialization loptional	Language loptional		
AL V	A1 Y		
~ .			
		Findle PDS	

PD Specialist Step-By-Step Guide

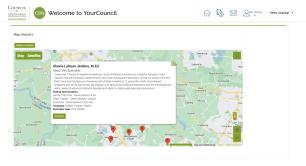
 b. If searching by city and state, you are not required to also set Specialization or Language (if you are completing your CDA in a language other than English, then you will use this filter as well)



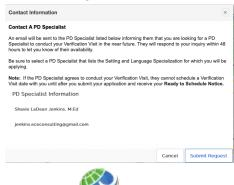
4. You will see a map with red pins. Each pin stands for a PD Specialist available in your area.



5. Click on a red pin to find information about the PD Specialist and to contact them.



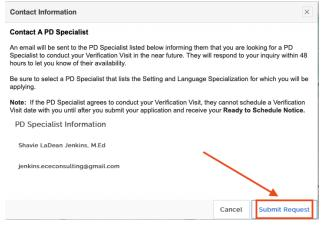
6. Click on the green "Contact" button, and you will be shown the following pop-up box:



Free resource developed by <u>www.ChildCareED.com</u> Licensed Under CCBY (link): <u>https://creativecommons.org/licenses/by/2.0/deed.en</u>

PD Specialist Step-By-Step Guide

7. Click on the "Submit Request" button once you're ready to contact them.



 Once you receive confirmation from the PD Specialist that they will be able to do the verification visit, input their information (name and Council ID number) into your CDA application.

Note: In order to schedule the *date* of your verification visit, you will need to submit your application (either online or through the mail) **and** receive your "Ready to Schedule" notice from the CDA Council. You can find all updates on your <u>CDA Council Dashboard</u>.

Brief Frequently Asked Questions (FAQS)

1. Q: We have a staff here at my program who is also a PD specialist. Can I ask them to do my verification visit?

A: No, they will not be able to serve as your PD Specialist due to the Conflict of Interest Policy. This applies if the PD Specialist is either an employee or a director in the same program. Other conflicts of interest may apply, such as if the PD Specialist has a financial/contractual relationship with you, the Candidate, or if they have previously served as your PD Specialist.

2. Q: I have a PD Specialist near me who does not have my specialization. Can I still ask them to be my PD specialist?

A: The only PD specialists who can conduct your CDA Verification Visit must have the same specialization that you are looking for.

- Q: I can't find a PD Specialist in my area. What should I do?
 A: You can read the CDA Council at 1(800)424-4310. They are open 8:00 a.m. 5:00 p.m. EST (holiday hours may differ) from Monday through Friday.
- Q: I want more information on how to find my PD Specialist. Where can I find it?
 A: You can find more information by either visiting the <u>CDA Council website</u> or reading up on the process in your Competency Standards book.

Q: What can I do in the meantime while waiting? A: Review your portfolio–make sure that it is complete 120% by the time the PD Specialist arrives! You will not have a chance to change anything once the Verification Visit starts. In addition, make sure that you schedule your assessment through <u>Pearson Vue</u>.